
How to Catch Turkey: The Definitive Guide to Hunting Wild Turkey

Experience the thrill of the hunt with 'How to Catch Turkey', the essential guidebook for every aspiring turkey hunter. Whether you're a novice eager to conquer the wilderness or a seasoned veteran seeking to refine your skills, this comprehensive manual provides an invaluable roadmap to success. Join us as we delve into the art of pursuing and capturing the elusive wild turkey, empowering you with the knowledge and techniques to emerge victorious from the hunt.



How to Catch a Turkey by Adam Wallace★ ★ ★ ★ ★ 4.8 out of 5Language: EnglishFile size: 6521 KBPrint length: 40 pagesScreen Reader:Supported



Scouting and Preparation

The foundation of a successful turkey hunt lies in meticulous scouting and preparation. Learn the secrets of identifying turkey habitats, studying their behavior patterns, and pinpointing their roosting and feeding areas. Master the art of camouflage and concealment, ensuring that you blend seamlessly into the environment and avoid spooking your prey. With each step of preparation, you'll increase your chances of encountering a trophyworthy turkey.

Identifying Turkey Habitats

Wild turkeys thrive in diverse habitats, from towering forests and dense undergrowth to sprawling meadows and agricultural fields. Familiarize yourself with their preferred environments and learn to recognize the signs of their presence, such as droppings, tracks, and scratching marks. By understanding their habitat preferences, you can narrow down your search and maximize your chances of a successful hunt.

Studying Turkey Behavior

Observing and understanding turkey behavior is crucial for a successful hunt. Study their daily routines, including their feeding, roosting, and social interactions. Learn to decipher their vocalizations, which vary depending on the situation and can provide valuable cues about their location and mood. By gaining insights into their behavior, you can anticipate their movements and position yourself for an ethical and successful shot.

Pinpointing Turkey Roosting and Feeding Areas

Identifying the specific roosting and feeding areas frequented by your target turkey is paramount for a successful hunt. Conduct thorough scouting missions, paying attention to signs of turkey activity, such as droppings, feathers, and tracks. Observe the surrounding terrain and vegetation, looking for roosting trees or open areas where turkeys gather to feed. By pinpointing their key locations, you can develop a strategic hunting plan and increase your chances of encountering a trophy-worthy bird.

Calling Techniques

Mastering the art of turkey calling is an essential skill for any serious turkey hunter. Learn the various calling techniques, including clucks, yelps, purrs, and gobbles, and practice imitating these sounds with precision. Use decoys to enhance your calling efforts and attract curious turkeys to your location. With patience and practice, you'll develop the ability to communicate with turkeys effectively, luring them within shooting range.

Cluck and Yelp

The cluck and yelp are two of the most commonly used turkey calls. The cluck imitates the sound made by a hen to attract a tom, while the yelp mimics the vocalizations of a lost or distressed poult. Learn to vary the pitch and volume of your clucks and yelps to convey different messages to turkeys and elicit the desired response.

Purr and Gobble

The purr is a soft, low-pitched sound that simulates the contented purring of a hen. Toms often respond to purring by approaching cautiously, eager to investigate the source of such a welcoming sound. The gobble, on the other hand, is a loud, resonant call typically used by dominant toms to establish their presence or challenge rivals. Gobblers may respond to gobbling by vocalizing back or approaching the perceived intruder.

Using Decoys

Decoys can be a valuable tool in turkey hunting, helping to attract curious turkeys to your location. Choose decoys that realistically mimic the size and appearance of wild turkeys, and position them strategically in areas where turkeys are likely to feed or search for mates. By combining effective calling techniques with the use of decoys, you can create a convincing illusion that will entice turkeys to approach.

Firearms and Archery

When it comes to capturing your turkey, the choice of firearm or archery equipment is a matter of personal preference and skill level. Learn the advantages and disadvantages of each method, and select the one that best suits your style and hunting conditions. Master the art of firearm or archery shooting, including proper shooting techniques, aiming, and shot placement. With precision and patience, you'll be able to take a clean and ethical shot, ensuring a successful and humane harvest.

Firearm Hunting

Shotgun and rifle hunting are popular methods for turkey hunting. Shotguns offer a wider spread of pellets, making them more forgiving for shots taken at close range. Rifles, on the other hand, provide greater accuracy and range, allowing for more precise shots at longer distances. Choose the firearm that best suits your hunting style and the terrain you'll be hunting in, and practice diligently to improve your aim.

Archery Hunting

Bow hunting offers a unique and challenging experience for turkey hunters. Master the art of archery, including proper form, aiming, and shot placement. Choose the right bow and arrows for your skill level and hunting conditions, and practice regularly to develop accuracy and consistency. With patience and precision, you can take a clean and ethical shot with your bow, resulting in a rewarding and unforgettable hunting experience.

Turkey Hunting Strategies

Armed with the necessary knowledge and skills, it's time to develop effective turkey hunting strategies. Learn the various tactics used by experienced hunters, including ambushing, stalking, and calling-in techniques. Study the terrain, weather conditions, and turkey behavior to devise a strategic plan that increases your chances of success. With each hunt, you'll refine your approach and develop a deeper understanding of the art of turkey hunting.

Ambushing

Ambushing involves setting up a concealed position along a turkey's known travel route or near a food source. By remaining motionless and camouflaged, you can wait for the turkey to approach, providing an opportunity for a close-range shot. This technique requires patience and stillness, as turkeys have keen eyesight and can easily spook if they detect any movement or disturbance.

Stalking

Stalking involves slowly and cautiously approaching a turkey without being detected. Use natural cover and terrain to your advantage, moving silently and observing the turkey's behavior. By carefully maneuvering into position, you can get close enough for a clean shot. Stalking requires a deep understanding of turkey behavior and the ability to move with stealth and precision.

Calling-In

Calling-in involves using turkey calls to attract a turkey to your location. By imitating the sounds of a hen or a lost poult, you can pique the turkey's curiosity or elicit a protective response. Once the turkey approaches, you can take a shot from a concealed position. Calling-in requires proficiency in turkey calling techniques and the ability to adapt your calls to the turkey's behavior and the hunting conditions.

Turkey Hunting Tips

In addition to the core strategies and techniques, numerous tips and tricks can enhance your turkey hunting experience. Learn from the wisdom of experienced hunters and discover valuable insights that can increase your chances of success. From choosing the right gear to understanding turkey behavior, these tips will help you refine your skills and become a more effective turkey hunter.

Choosing the Right Gear

Success in turkey hunting depends on having the right gear. Choose camouflage clothing and accessories that blend seamlessly into the environment, minimizing your visibility to turkeys. Invest in a comfortable and sturdy pair of boots that provide support and traction in rugged terrain. Bring binoculars or a spotting scope to aid in spotting turkeys from a distance, and carry essential hunting supplies, including a first-aid kit and plenty of water.

Understanding Turkey Behavior


A deep understanding of turkey behavior is crucial for successful hunting. Study the daily routines, social interactions, and habitat preferences of wild turkeys. Learn to recognize their vocalizations and respond appropriately with your own calls. By observing and interpreting their behavior, you can predict their movements and anticipate their reactions, increasing your chances of a successful encounter.

Hunting in Different Terrains

Turkey hunting strategies vary depending on the terrain you'll be hunting in. In open fields, camouflage and patience are paramount. In dense forests, stalking and ambush tactics may be more effective. Study the terrain beforehand and adapt your approach accordingly. Understand the challenges and opportunities presented by different environments, and develop strategies that capitalize on the specific conditions.


Respecting the Harvest

As a responsible turkey hunter, it's essential to respect the



How to Catch a Turkeyby Adam Wallace★ ★ ★ ★4.8 out of 5Language: EnglishFile size: 6521 KBPrint length: 40 pagesScreen Reader : Supported





Stronger: Forty Days of Metal and Spirituality

A 40-day devotional that explores the intersection of heavy metal music and Christian spirituality. Stronger is a 40-day devotional that...

THE BARTONELLAS AND PERUVIAN MEDICINE THE WORK OF ALBERTO LEONARDO BARTON

The Work of Alberto Leonardo Barton Rutgers Global Health



Who is Alberto Leonardo Barton Rutgers Global Health? Alberto Leonardo Barton Rutgers Global Health is a leading expert in global...